



From the company that introduced the "QUICK NUTCRACKER"

## Introducing The New EASY-CUT JAWS

PATENT NUMBER 6,629,804 B1 OTHER PATENT PENDING

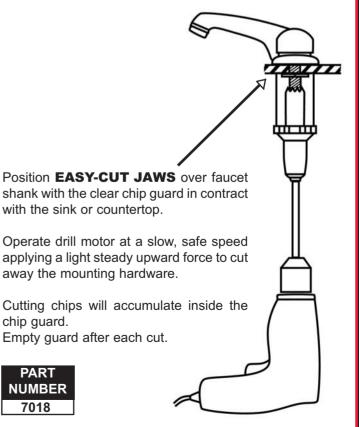
Easily cuts die cast, brass and plastic locknuts from 1/2" faucet shanks

**EASY-CUT JAWS** works with any power drill chuck to safely and quickly cut away faucet mounting nuts. The tool allows a plumber to remove a faucet from a sink or countertop in minutes rather than hours.

#### **EASY-CUT JAWS**

- · Is a quality professionally engineered tool.
- Has a hardened steel hex end that fits into any drill chuck
- · Has a built-in spring loaded patented safety chip-guard.
- Uses a heat treated bi-metal cutter that cuts through brass, steel and plastic faucet mounting nuts.
- Works on all faucets brands that have 1/2" water supply shanks.





MADE IN U.S.A.



#### SUMP PUMP CHECK VALVES

- · All valves are pressure tested and certified as leak proof.
- Flapper is nested in place to improve durability and longer life.
- · Gasket-less design used on valve body.
- Injection molded ABS valve body is extremely tough and durable.
- Internal valve chamber uses a hydrodynamic design to reduce water turbulence & reduce noise.
- Silencer check valves completely eliminate hammering noises associated with pump cycling.
- Vertical or Horizontal

#### **RUBBER HOSE** COUPLING



#### **STANDARD**

PART NUMBER	HOSE SIZE	LENGTH
29125	1-1/4"	6-3/4"
29150	1-1/2"	7-3/4"
29126	1-1/4" X 1-1/2"	9-1/4"



29126



**FULL FLOW** 

PART NUMBER	HOSE SIZE	LENGTH
29175	1-1/2"	9-1/4"
29120	2"	9-3/4"





29175



"SILENCER"

PART NUMBER	HOSE SIZE	LENGTH
29121	1-1/2"	12"
29122	2"	12-3/4"

· Valves come with all mounting hardware.





29121

#### TRUE UNION **SWING**

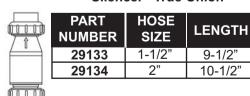
- True Union coupling for easy swing-out during service or inspection
- · Slip x Slip ends
- O-Ring seals
- Ball Valve/Check Valve Combinations



HOSE **PART** LENGTH SIZE **NUMBER** 29131 1-1/2" 7-1/8" 29132 7-3/4"

**True Union** 

#### "Silencer" True Union







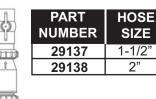
PART NUMBER	HOSE SIZE	LENGTH
29135	1-1/2"	12-5/8"
29136	2"	13"

"Silencer" Ball Valve / Check Combo

LENGTH

14-1/8"

16-1/2"





MADE IN U.S.A.



#### **SUMP PUMP CHECK VALVES**

- Compression Swing fittings on both ends of valve for easy installation.
- Ball Valve/Check Valve Combinations available.
- No gluing required.
- Heavy duty design.

## COMPRESSION SWING



#### Compression

PART NUMBER	PIPE SIZE	LENGTH
29139	2"	9-1/4"
*29140	2"	12-1/4"





29139

29140

\*"Silencer"

#### **Ball Valve / Check Combo**

PART NUMBER	PIPE SIZE	LENGTH
29141	2"	16"
*29142	2"	19"





29141

\*"Silencer"

Straight

**Red Brass Water Meter Couplings** 





#### Sold by the pair with washers

PART NUMBER	SIZE
7601	3/4" STRAIGHT
7602	1" STRAIGHT
7603	1-1/4" STRAIGHT



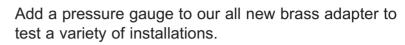


#### **Washers Only**

PART NUMBER	SIZE
7608	3/4"
7609	1"
7610	1-1/4"



#### AIR PRESSURE TEST GAUGE ADAPTER





- Adapts to any type of supply line material (PEX, copper, pvc, iron).
- Adapts to an existing hose bibb to air test existing water lines or to test re-pipe installations.
- Use air instead of water to test. Prevents the hassle of clean up that may occur with a water test.
- Air test can be used on water supply lines when water supply is not readily available.



Adapter with hose swivel

#### **Individual Adapters**

PART NUMBER	DESCRIPTION
1407	1/4" FPT X 1/4" MPT WITHOUT HOSE SWIVEL
1408	1/4" FPT X 3/4" FHT WITH HOSE SWIVEL

#### **Pressure Test Adapter with Gauge**

#### **Picture Not Shown**

PART NUMBER	PSI	GAUGE SIZE
1434	0-160#	]
1436	0-300#	2"
1438	0-160#	
1439	0-300#	2-1/2"




## Pressure Test Adapter with Lazy Hand Gauge Picture Shown

PART NUMBER	PSI	GAUGE SIZE
1447	0-160#	2-1/2"
1448	0-300#	2-1/2

#### **Chrome Plated Brass Cover Tube for Copper or CPVC**

Slips over either copper or CPVC suppy lines between the wall and angle stop.



- Fits over 5/8" OD Tube
- 3-1/2" Length





**Introducing the Posi-Close Conversion Kit for Moen faucets** 

Now turn a Moen lav faucet into a self-closing faucet, and save thousands of gallons of water.

Posi-Close Conversion Kit contains: Handle, Cartridge & Aerator



Acrylic push handle



Posi-Close cartridge

MADE IN U.S.A.



Place Posi-Close cartridge in faucet body. replace retaining pin. Add handle. Replace aerator. The Moen faucet is now self-closing.

PASCO'S Posi-Close cartridge operates with a push of the handle.

Regular Moen cartridges operate by pulling the handle.

Replaces Moen 1200 & 1225 cartridges


**COMPLETE KIT** PART **NUMBER** 

21222



# SOUARE CAST IRON CLOSET FLANGE

#### THE PROBLEM:



Cast iron pipe lightened for photo


In new construction, contractors everywhere find it easier to cut square holes rather then round holes for DWV pipe and closet flanges.

However, the holes in the sub-floor must be cut larger then the pipe to allow the closet flange to be pushed onto the pipe.

In the majority of installations too much wood has been removed to properly secure a round closet flange.



#### THE SOLUTION:



**PASCO**'s NEW Quick Set Square Closet Flange will solve the problem of properly supporting a closet flange mounted in a square hole. Keep in mind that the pipe doesn't support the flange, the sub-floor does.


Simply push the QUICK SET CLOSET FLANGE flush on the DWV pipe and alternately tighten the flour stainless steel screws. Secure to sub-floor with brass wood screws.





## **Plastic Closet Flange Spacer**

#### THE PROBLEM:



The hole in the wooden subfloor is cut too large to properly secure a closet flange.

#### THE SOLUTION:



## Provides stability to closet flanges intstalled in oversized or irregular holes cut in the sub floor.

- Installs below the closet flange.
- Snugly fits PVC, ABS, and Cast Iron closet flanges.
   Cut away inner ring to fit the larger OD of a Cast Iron closet flanges.
- 10" Square, 3/8" thick.
- Can be stacked for added height when floor is to be finished with ceramic tile.
- · Supported with four brass wood screws.
- Corrosion proof polyethylene.
- Two styles to fit any closet flange.
- Packed 20 per case.

PART NUMBER	CLOSET FLANGE STYLE
21016	Regular-ABS, PVC, Cast Iron
21017	Cast Iron with clamping ring





## **Heavy Duty No-Hub Couplings**



- 304 Stainless Steel
- Comply with ASTM C-564 and ASTM C-1277
- Conform to CISPI 310
- IAPMO File 4060
- Additional Clamps Provide Better Sealing and Load Distribution
- 5/16" Hex Head Screws





PART NUMBER	SIZE	PACKED PER CASE
PNHC-2HD	2"	75
PNHC-3HD	3"	48
PNHC-4HD	4"	48
PNHC-5HD	5"	15
PNHC-6HD	6"	15
PNHC-8HD	8"	15
PNHC-10HD	10"	12



8 8/06